

| Steve Houchens | Caton Properties, Inc. | shouchens@msc-rents.com | (434) 996-7819

# CUMBERLAND **BUCKINGHAM Central Location AMELIA APPOMATTOX** 360 **Farmville** 460 rince NOTTOWAY dward 460 MD CHARLOTTE LUNENBURG 360 (81) VIRGINIA NC

# TOWN OF FARMVILLE, VIRGINIA RETAIL SALES & DOLLAR VOLUME - LAST FIVE YEARS

| Retail Food   | <u>2018</u>                            | <u>2019</u>                             | <u>2020</u>                            | <u>2021</u>                            | <u>2022</u>                            |
|---|--|---|--|--|--|
| Grocery Stores<br>Restaurants   | 57,305,637<br>49,210,121               | 57,999,277<br>51,892,115                | 63,972,342<br>43,959,170               | 67,286,875<br>55,274,680               | 72,086,179<br>63,868,770               |
| Retail Automotive Sales<br>(Includes car sales & service<br>station)                | 74,841,763                             | 68,647,545                              | 61,586,130                             | 71,220,956                             | 82,525,435                             |
| Other Retail Sales<br>(Less food & automotive)                                      | <u>192,989,523</u>                     | 193,842,564                             | 199,151,263                            | 230,093,603                            | <u>234,286,411</u>                     |
| TOTAL RETAIL SALES<br>% Increase  | 374,347,044<br>4.48%                   | 372,381,501<br>-0.53%                   | 368,668,905<br>-1.00%                  | 423,876,114<br>14.97%                  | 452,766,795<br>6.82%                   |
| Contractors Wholesale Merchants Professional Service (Doctors, Attorneys, Dentists, | 68,023,480<br>30,243,301<br>36,762,365 | 105,412,586<br>29,202,520<br>36,345,733 | 51,993,128<br>27,107,295<br>38,682,907 | 35,672,656<br>38,074,662<br>40,964,496 | 49,293,105<br>42,532,984<br>37,143,368 |
| Surveyors, Accountants, etc.)<br>Hotels/Motels                                      | 7,558,247                              | 10,391,734                              | 6,284,159                              | 12,637,281                             | 12,184,954                             |
| All Other Business  | 92,167,428                             | 88,119,799                              | 83,164,767                             | 87,690,585                             | 96,966,714                             |
| TOTAL DOLLAR VOLUME % Increase  | 609,101,865<br>4.68%                   | 641,853,873<br>5.37%                    | 575,901,161<br>-10.28%                 | 638,915,794<br>10.94%                  | 690,887,920<br>8.13%                   |
| Total License Taxes   | 1,454,419                              | <u>1,513,259</u>                        | 1,386,783                              | <u>1,554,900</u>                       | <u>1,664,990</u>                       |
| TOTAL REVENUE<br>% Increase   | 1,454,419<br>3.82%                     | 1,513,259<br>4.04%                      | 1,386,783<br>-8.36%                    | 1,554,900<br>12.12%                    | 1,664,990<br>7.08%                     |

### Farmville, VA

#### COMMERCIAL REAL ESTATE FOR LEASE OR PURCHASE



#### **Site Information**

235 Sunchase Blvd., Farmville. VA 23901

#### SHOPPES AT SUNCHASE

- · Bronzed on Main
- Forever Fly
- · Musashi Asian Cuisine
- Reflections Hair & Beauty Supply
- · Sunchase Cinema 8
- · Sunflower Nails
- VA Dept for Aging and Rehab Services





Located in
Enterprise Zone

www.dhcd.virginia.gov/vez

Sunchase in Farmville, VA provides a high-visibility location with flexible building opportunities.

Available building locations are located directly adjacent to Farmville's only movie theater and largest student housing community. One mile from Downtown Farmville to the west and US-460 to the east, these pads provide an ideal location for your business.

STEVE HOUCHENS Caton Properties, Inc. | shouchens@msc-rents.com | (434) 996-7819



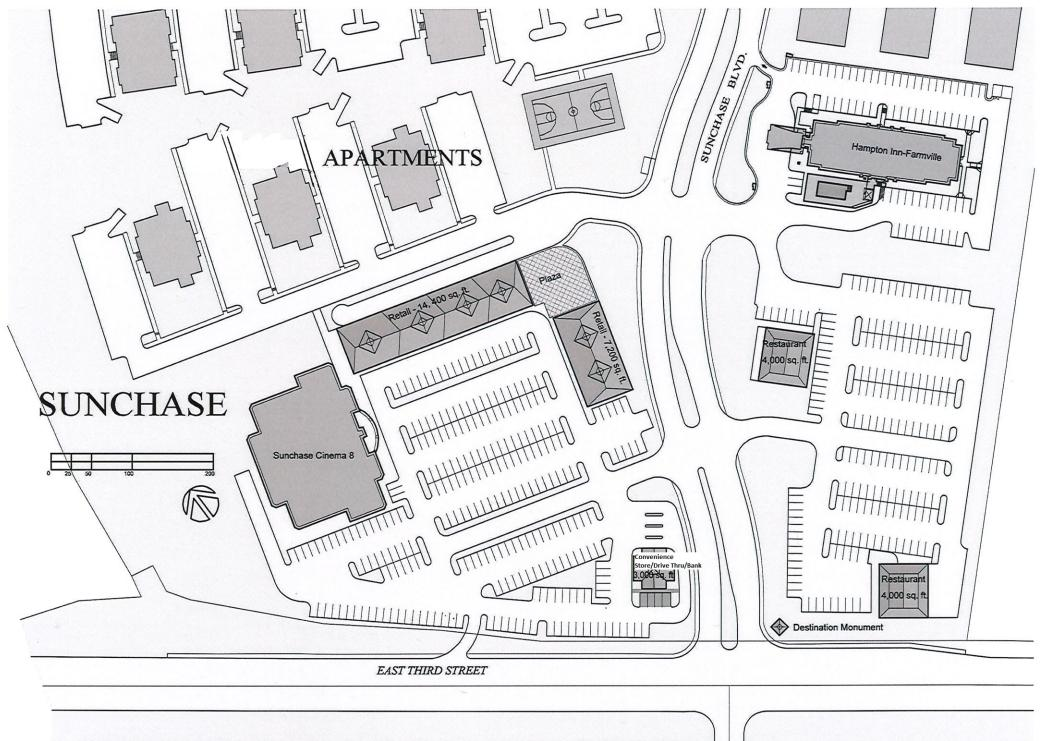
## **Sunchase Mixed-Use Development**

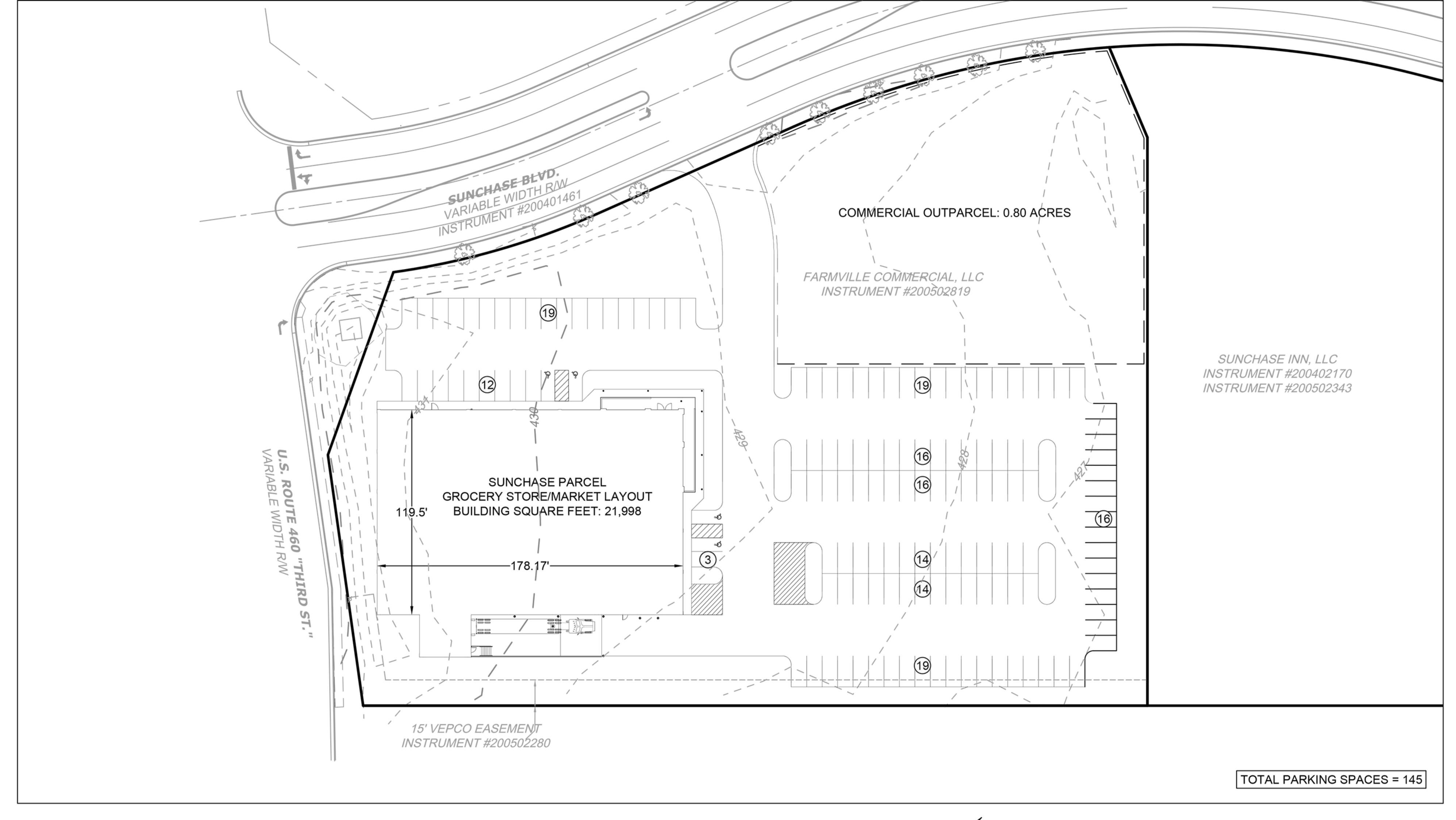
Farmville, Virginia

On-Site Captured Market Analysis - 2023


| Belmont Landing Apartments    | <u>Units</u><br>140 | <b>Daily</b><br>488 | <b>Annual</b><br>178,120 |
|-------------------------------|---------------------|---------------------|--------------------------|
| Hampton Inn Farmville         | 122                 | 89                  | 32,507                   |
| Holiday Inn Express & Suites  | 164                 | 139                 | 50,881                   |
| Fresenius Kidney Care Center  | 18                  | 108                 | 39,420                   |
| Sunchase Cinema 8             | 1,010               | 303                 | 110,595                  |
| The Shoppes at Sunchase       | 10                  | 300                 | 109,500                  |
| Total On-Site Captured Market |                     | 1,427 *             | 521,023 *                |

<sup>\*</sup>Total Estimated Figures Not Inclusive of On-Site Full-Time & Part-Time Staff or Guests or Vendors.





# SUNCHASE PARCEL - GROCERY STORE/MARKET LAYOUT



STEVE HOUCHENS Caton Properties, Inc. | shouchens@msc-rents.com | (434) 996-7819

